Address	Building/ Landlord	Zoning District	Sign Type	New Sign Est. Area (sq. ft.) (h x w) (ft.)	Max Allowable Area (sq. ft.)	Max Percentage Deviation for Area	Est. Location on Building	Height from Ground Est. (ft)	Total Est. Area of New Sign(s) (sq. ft.)	Existing Sign(s) Est. Area (sq. ft.)	Max Cumulative Sign Area (sq. ft.)	Max Percentage Deviation for Area	Requested Deviations
100 E Pratt St	100 Pratt St. Holdings, LLC	C-5DC	Wall Sign; Electronic Sign (Category III)	750 (15h x 50w)	750	75%	Northeast Corner Façade	30	1,500 (2 new signs)	261	7,000	50%	None
100 E Pratt St	100 Pratt St. Holdings, LLC	C-5DC	Wall Sign; Electronic Sign (Category III)	750 (15h x 50w)	750	75%	Northwest Corner Façade	30	1,500 (2 new signs)	261	7,000	50%	None
124 Market Pl	Board of New Community College	C-5DC	Wall Sign; Electronic Sign (Category IV)	1,260 (42h x 30w)	5,000	75%	Northeast Corner Façade	30	1,260 (1 new sign)	284	7,000	50%	None
36 S Charles St	Zamir Equities	C-5DC	Wall Sign; Electronic Sign (Category III)	700 (14h x 50w)	750	75%	Southeast Corner Façade	25	700 (1 new sign)	230	7,000	50%	None
100 S Charles St	Carlyle Baltimore Holdings	C-5DC	Wall Sign; Electronic Sign (Category IV)	651' (21'h x31'w)	5,000	75%	East Facing Façade	20	900 (1 new sign)	2,008	7,000	50%	None

Note: Sign Plan only includes Wall Signs, therefore there are no applicable height/width requirements.




100 E Pratt Street Northeast Corner




100 E Pratt Street Northwest Corner




124 Market Place East Facade



36 S Charles Street Southeast Corner



36 S Charles Street Southeast Corner



100 S Charles Street